

Presents

Foresters Biz App Foresters Financial mobile app for agents




The information contained in the Biz App and Certificate Details page can only be used to service Foresters certificates. The information cannot be used for any other purpose. Please remember to safeguard your password and any information retrieved from ezbiz or the Biz App.



- How to install Foresters mobile application on an iPhone
 - Under the search tab, type in Foresters Biz
 - Once result show, select "Get"
 - Enter your Apple username and password to start the download



- How to install Foresters mobile application on an Android
 - Under the search tab, type in Foresters Biz
 - Once result show, select "Install"
 - Enter your Google Play username and password to start the download



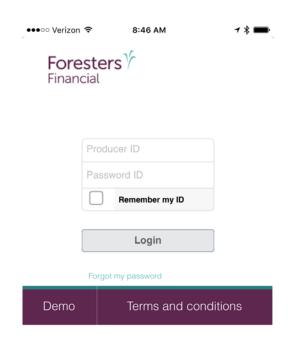


- After the app launches, agents have the ability to:

- Login using the same credentials as ezbiz
 - Producer ID is your producer #
 - Note: If you forgot your password, utilize forgot password to have a temporary password emailed, which also resets your ezbiz password
- Access a Demo
 - Provides an agent the ability to view what will be available within the app
- Access the terms and conditions
 - Provides a list of Foresters general disclaimers and terms of use for the app

- Once logged in, agents have two options available:

- Agents can select either:
 - Certificate Details
 - Mobile Quotes



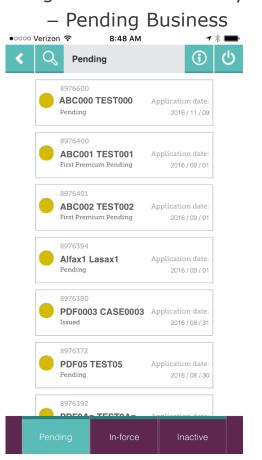
Certificate Details

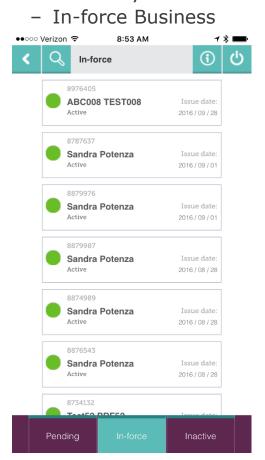
Mobile Quotes



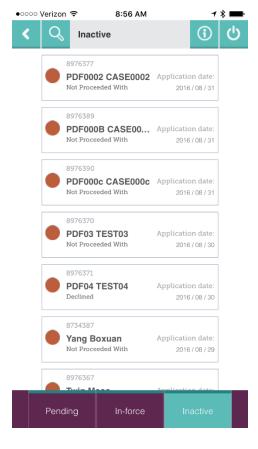
- What is available within Certificate Details?

Agents have the ability to view business by:





- Inactive Business

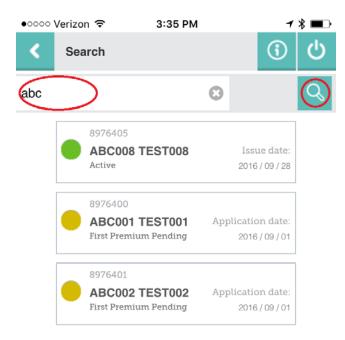




- What is available within Certificate Details?
 - Agents have the ability to view business by:
 - The search feature
 - » Select the search button at the top of the app



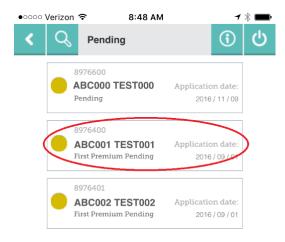
»Enter either an insured's name or certificate number and select search





– What is available within Certificate Details?

- How to launch a certificate:
 - Once the appropriate certificate is identified, simply click within that certificate box to open
- Can I view the same certificate information on the app that is available on the producer website?
 - No, the app is more streamlined and meant to provide an "at a glance" view of the certificate





– What is available within Certificate Details?

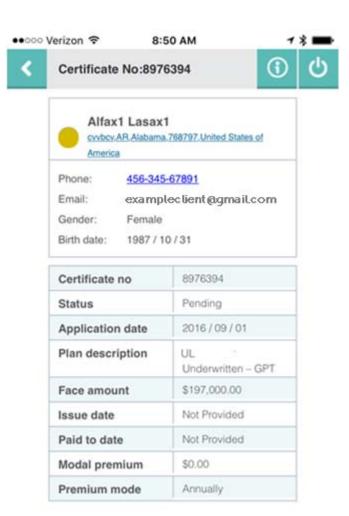
- Once a certificate launches:
 - Agents have the ability to view information under three tabs:
 - » Certificate details
 - » Coverages
 - » Outstanding requirements
 - The insured's basic information will always be displayed at the top of each tab:
 - » Name and address
 - » Phone number
 - » E-mail
 - » Gender
 - » Date of Birth







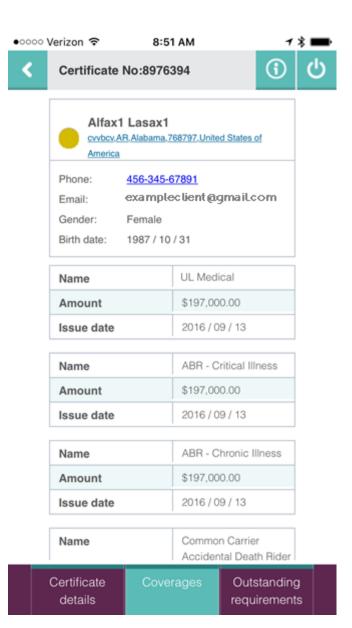
- What is available within Certificate Details?
 - What is available under the certificate details tab?
 - Basics of the certificate:
 - » Certificate number
 - » Status of the certificate
 - » Type of coverage- product name and type of underwriting
 - » Face amount
 - » Issue and paid to dates
 - » Premium and payment frequency





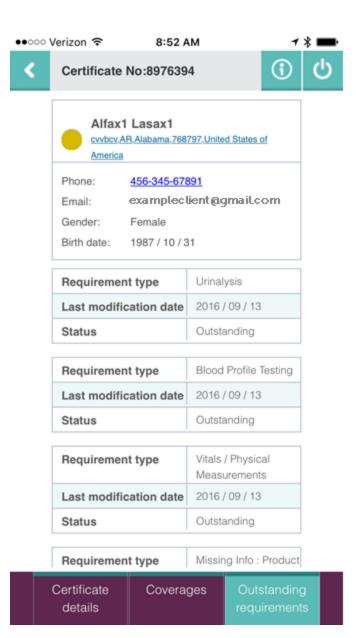


- What is available within Certificate Details?
 - What is available under the coverages tab?
 - Basics of the coverage:
 - » Product name
 - » Face amount
 - » Issue date
 - » Any riders included with the certificate will be shown here, including the amount of coverage and the issue date





- What is available within Certificate Details?
 - What is available under the outstanding requirement tab?
 - Any outstanding requirements due on the certificate will be shown:
 - » Agents are able to view these requirements on pending business
 - » If no outstanding requirements are due, a message will be displayed stating "No outstanding requirements could be found"





- What is available within Mobile Quotes?

- Agents have the ability to:
 - Quote all available products for sale
 - Review underwriting guides for field underwriting
 - Utilize needs analysis tools to help determine amount of coverage required
- For Mobile Quotes training, visit the training tab on ezbiz to view the training video



Disclaimer

- Foresters Financial and Foresters are trade names and trademarks of The Independent Order of Foresters (a fraternal benefit society, 789 Don Mills Road, Toronto, Canada M3C 1T9) and its subsidiaries.
- This presentation cannot be used for the purpose of avoiding penalties that may be imposed on a taxpayer. Neither Foresters nor its Representatives engage in rendering legal, business, estate tax, accounting or tax advice. The information in this presentation is intended as a general overview. Please advise your clients to consult their individual tax or legal advisors regarding their specific situation. This report is not intended to provide advice regarding the sale or purchase of specific investments, financial or insurance products. Treasury Department Circular 230.
- All information is intended to be general in nature. All Foresters fraternal requirements need to be considered including the requirement that proceeds must benefit the Foresters member or the member's dependents.
- The information contained in this presentation is for information purposes only. There are other tools available to support your learning needs. You must ensure that you correctly represent, to a customer or prospect, the product features based on the actual wording of the applicable certificate and riders for your state.



Thank you!

Any questions?



Our Foresters Financial Sales Support team is only a call away, 866-466-7166, option 1 Monday-Friday 8:30am-7pm ET.

If you're looking for a deeper dive on a particular module or additional training needs please let us know at USLearning@foresters.com

Foresters Financial and Foresters are trade names and trademarks of The Independent Order of Foresters (a fraternal benefit society, 789 Don Mills Road, Toronto, Canada M3C 1T9) and its subsidiaries.